

## Eczema Care in the Black Community: Empowerment Through Shared Decision-Making

Presented by: Allergy & Asthma Network





# Thank you, Incyte for providing funding support to make this webinar possible.







## **Today's Speakers**



Moderator

Tonya Nash, MPH,
CHES

Project Manager at Allergy & Asthma

Black People Like Me

Patient Speaker

Gregg Clark Jr., MA, APCC



Physician Speaker Ama Alexis, M.D.



## Patient Story

Presented by: Gregg Clark Jr., MA, APC











Black People Like Me









Black People Like Me



## Eczema Care in the Black Community: Empowerment Through Shared Decision-Making

#### Ama Alexis, MD

FACAAI, FAAAAI, FAAP Clinical Assistant Professor of Pediatrics Weill Cornell Medical College Hudson Allergy, New York, NY





### **Disclosures**

Consultant/Advisory Boards:

Eli Lilli, Pfizer, Abbvie, Sanofi, Regeneron, Amgen and AstraZeneca, Genetech, Dermavant

Speaker's Bureau:

Sanofi-Regeneron, Pfizer, Incyte





## **Learning Objectives**



Overview of Atopic Dermatitis

Causes, symptoms and presentation

Atopic dermatitis in Skin of Color/ Black

Community



The Visit

How to prepare
Shared decision making



Therapeutic options

Evidence-based medicine
Advances in Medicine





# **Atopic Dermatitis Overview**





## **Atopic Dermatitis - Overview**

## Atopic dermatitis is the most common chronic inflammatory skin disease

Dry, itchy and inflamed (red or discolored) skin

#### Atopic dermatitis (AD) is a specific disease


- Chronic disease
- Not contagious
- May affect you at any age
- May be associated with asthma, allergy rhinitis, and food allergy
- Sleep and quality of life disturbance for patient and family
- Mental health depression, anxiety

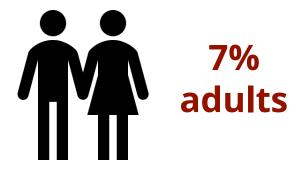




## **Atopic Dermatitis - Overview**

- > 16.5 million Americans are affected
- Prevalence in US: 10 to 15% of children and
   7 to 10% adults
- Onset may present in infancy, childhood, adolescence or adulthood
- Severity: Mild, moderate to severe
- Distribution of lesions changes by age (e.g. cheeks, large folds, hands, trunk





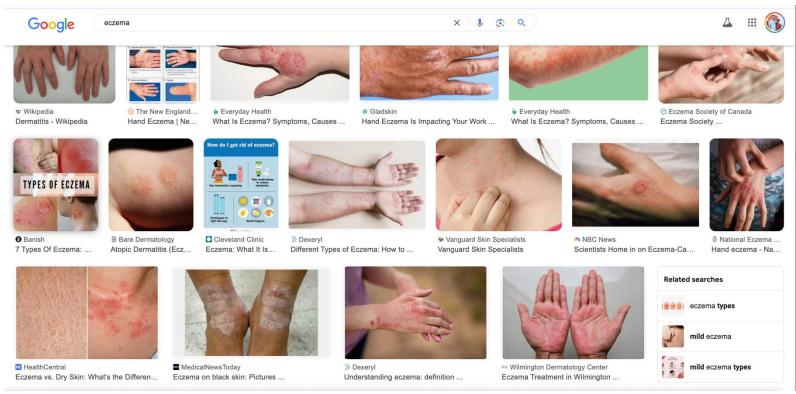




## **Atopic Dermatitis - Clinical Diversity**

## Google images "eczema"

- Multiple presentations – diverse manifestations
- Limited examples of eczema in people of color







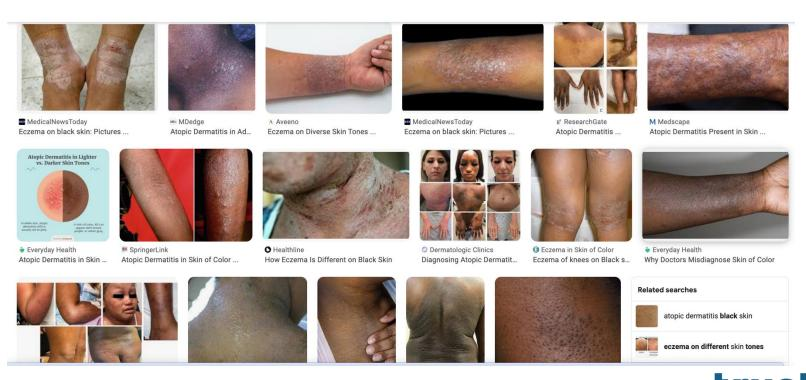
## **Atopic Dermatitis- Clinical Diversity**

What is the difference in atopic dermatitis in the black community?

Diverse clinical presentation

Misdiagnosis or Under recognition

Under treatment

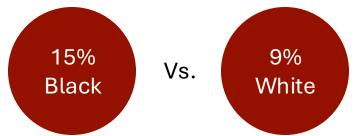





trusted

## Atopic Dermatitis - In the Black Community

- Black patients in the US experience greater AD prevalence, severity, and persistence
- Greater utilization of the emergency department among black and Hispanic vs. white children
- Black 1.5 x and Hispanic 3.4 x children are more likely to have missed at least 6 days of school because of AD compared to white (non-Hispanic) children







Fu et al, Pediatric Dermatology 2014
McKenzie, C and Silverberg, J.I Ann Allergy Asthma Immunol 2019
Wan J et al JAMA Dermatology 2019
Wan, J. Journal of Investigative Dermatology 2019
Shaw TE et al, J Investig Dermatol 2011
Bell MA et al J Natl Med Assoc 2020



## **Atopic Dermatitis - In the Black Community**

- Underutilization of dermatologists among Black children with poor AD control
- Higher out-of-pocket expenses for black patients
- Black patients with AD were less likely to receive various AD therapies, such as dupilumab, crisaborole, pimecrolimus, tacrolimus, and desonide.









### **Atopic Dermatitis - In the Black Community**



Bullied because of their skin condition



It made me feel depressed



Received negative comments from persons close to them about their skin condition

#### Care Insights Among Skin of Color Consumers

Web-based survey about the psychosocial burden of skin disease and dermatology





## How do we diagnose atopic dermatitis?





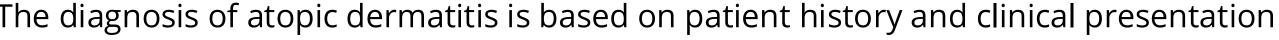


Diagnosis



Therapeutic Intervention









## **Atopic Dermatitis - Skin of Color**

#### **Clinical characteristics:**

- Nuances in clinical presentation
  - Altered appearance of erythema ("redness")
  - Variations in anatomical distribution
- Unique presentation (follicular, psoriasiform, lichenoid)
- Dyspigmentation is more common
  - Hypopigmentation (lighter)
  - Hyperpigmentation (darker)





## **Atopic Dermatitis - Clinical Diversity**





#### **Erythema**


Reddening of the skin due to injury, inflammation or irritation

#### **Erythema in skin of color:**

Red plus pigment

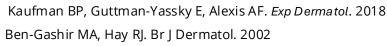
violet, purple, brown or gray

Underestimation of erythema/inflammation may lead to undertreatment













Follicular prominence may be **the only sign** of atopic dermatitis in pediatric patients with SOC



Lichenification:
Skin thickening and exaggerated skin markings secondary to constant scratching

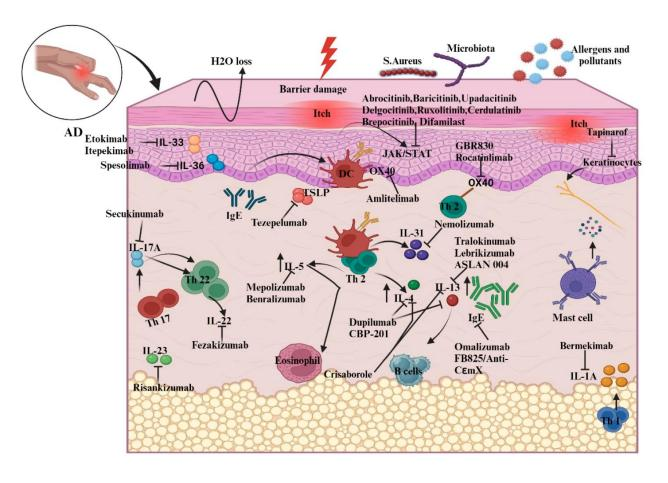


**Dyspigmentation:** Lighter or darker after inflammation





### **Atopic Dermatitis – Potential causes:**

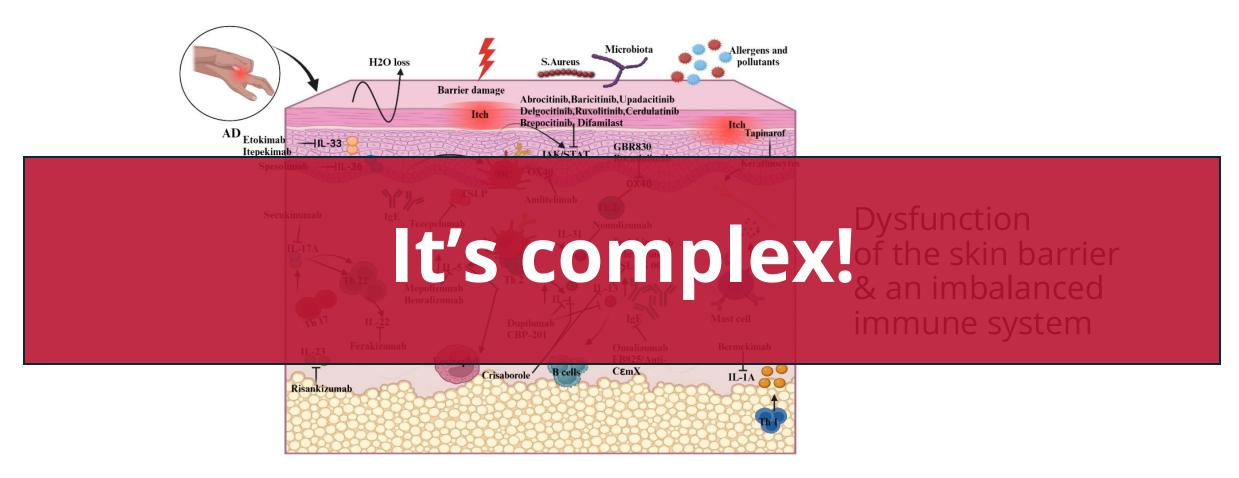


Dysfunction of the skin barrier & an imbalanced immune system





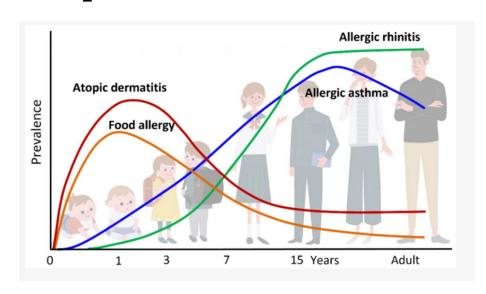
### **Atopic Dermatitis – Potential causes:**







## **Atopic Dermatitis – Potential causes:**





#### Genetic

-Mutations

#### **Atopic March**

- Atopic dermatitis, food allergy, allergic rhinitis and allergic asthma



The social determinants of health (SDH) are the **non-medical factors** that influence health outcomes. They are the conditions in which people are born, grow, work, live, and age.





Proposed solutions by the American College of Allergy, Asthma, and Immunology and advocacy experts to address racial disparities in atopic dermatitis and food allergy

68%

## acknowledged that racial disparities hindered adequate treatment for AD and food allergies among individuals with skin of color

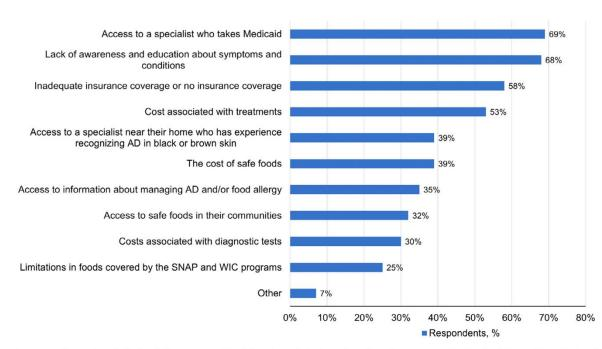
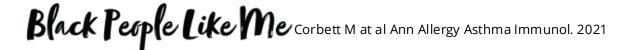


Figure 1. Percentage of respondents indicating challenges reported by their patients of color in getting a diagnosis or treatment for AD or food allergy. AD, atopic dermatitis; SNAP, Supplemental Nutrition Assistance Program; WIC, women, infants, and children.

#### **Concerns/Barriers:**

- Access to care:
  - A specialist who takes Medicaid/insurance
  - Inadequate coverage
  - No coverage
  - Specialists with specific knowledge
  - Information/resources
- The burden of costs:
  - Test
  - Therapies
- Policies and infrastructure that limit access to patient education
- Inadequate research involving people with skin of color.





## Going to the doctor...

#### **Prior To The Visit:**


#### Think of your history:

- When did it start?
- What makes it better?
- What makes it worse?
- Take notes before the visit
- Bring in all of the creams/therapies you have tried
- Take a picture of all of your creams
- Consider taking photographs of your rashes
- Copay? Coinsurance? Deductible?
- Medical Formulary what is covered?
- What is your goal?





Who: ER, primary care provider or specialist (dermatology or allergy), telemedicine, community-based clinic **Time spent:** 10 minutes – 45 minutes






Black People Like Me

## Going to the doctor...

#### **During The Visit:**

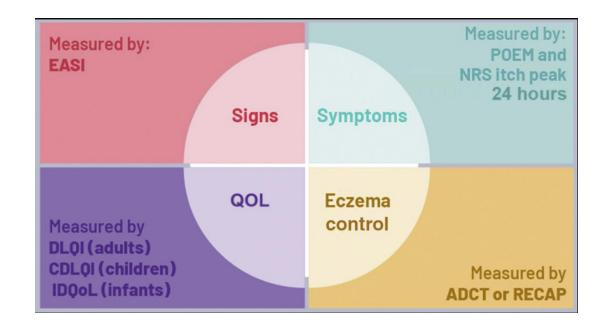
- History:
  - Questions, questions, questions...
- Exam:
  - Show all areas that are affected (how much skin is affected?).
- Ask questions:
  - What is the diagnosis?
  - Therapy?
  - For how long can I use the medication?
  - How long will it take to see results?
  - Prevention?

- Ask for resources (e.g. Handouts, Summary, NEA)
- Atopic Dermatitis Action Plan
- Objective measures:
  - Itch, sleep, absenteeism
  - Atopic Dermatitis Control Tool









**EASI** - Eczema Area and Severity Index **POEM** - Patient oriented **NRS** - Peak Pruritus Numerical Rating Scale **DLQI** - The Dermatology Life Quality Index **ADCT** - Atopic Dermatitis Control Tool **RECAP** - Recap of atopic eczema

#### Patient-Oriented Eczema Measure

Please circle one response for each of the seven questions below. Young children should complete the questionnaire with the help of their parents. Please leave blank any questions you feel unable to answer.

1. Over the last week, on how many days has your/your child's skin been itchy because of the eczema?

No Davs

1-2 Davs

3-4 Days

5-6 Davs

Every Day

2. Over the last week, on how many nights has your/your child's sleep been disturbed because of the eczema?

No Days

1-2 Davs

3-4 Davs

5-6 Davs

Every Day

3. Over the last week, on how many days has your/your child's skin been bleeding because of the eczema?

No Days

1-2 Days

3-4 Days

5-6 Days

Every Day

4. Over the last week, on how many days has your/your child's skin been weeping or oozing clear fluid because of the eczema?

No Days

1-2 Days

3-4 Days

5-6 Days

Every Day

5. Over the last week, on how many days has your/your child's skin been cracked because of the eczema?

No Davs

1-2 Davs

3-4 Days

5-6 Days

Every Day

6. Over the last week, on how many days has your/your child's skin been flaking off because of the eczema?

No Davs

1-2 Days

3-4 Days

5-6 Days

Every Day

7. Over the last week, on how many days has your/your child's skin felt dry or rough because of the eczema?

No Days

1-2 Days

3-4 Days

5-6 Days

Every Day

Total Score (maximum 28)





## **Atopic dermatitis – AD Guidelines 2024**






### **Annals**

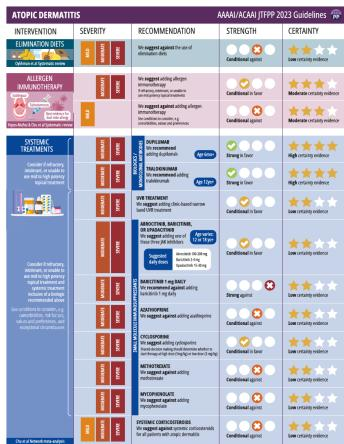
of Allergy, Asthma & Immunology



- Atopic dermatitis (eczema) guidelines: 2023 American Academy of Allergy, Asthma and Immunology/American College of Allergy, Asthma and Immunology Joint Task Force on Practice Parameters GRADE- and Institute of Medicine-based recommendations
- The value of proactive management of food allergy
- Inhaled epinephrine for anaphylaxis: Time for another look?
- · Intralymphatic immunotherapy: A status update
- The never-ending challenge of using clinical criteria to diagnose and assess severity of chronic rhinosinusitis












## **Atopic dermatitis – AD Guidelines 2024**

VOLUME 132 | NUMBER 3 | MARCH 2024 annallergy.org



## Annals of Allergy, Asthma & Immunology



- Atopic dermatitis (eczema) guidelines: 2023 American Academy of Allergy, Asthma and Immunology/American College of Allergy, Asthma and Immunology Joint Task Force on Practice Parameters GRADE—and Institute of Medicine—based recommendations
- The value of proactive management of food allergy
- Inhaled epinephrine for anaphylaxis: Time for another look?
- Intralymphatic immunotherapy: A status update
- The never-ending challenge of using clinical criteria to diagnose and assess severity of chronic rhinosinusitis.



### Atopic Dermatitis in Diverse Skin Tones (Skin of Color): Clinical Considerations and Health Disparities:

Suggestions for clinicians to consider when applying our guidance on an individual-patient and population-societal level:

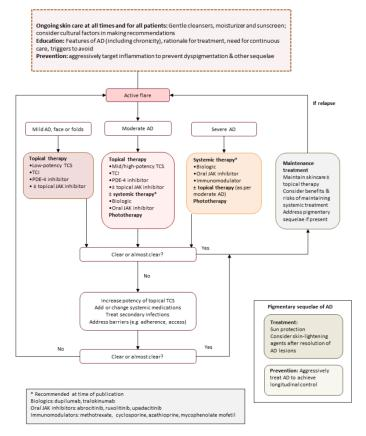
- Different morphologies (including papular, lichenoid, nummular and follicular clinical forms, and extensor surface, eyelid, and inverse flexural involvement)
- **Erythema:** transient skin alterations <u>characteristic of active AD inflammation</u>
- Post-inflammatory dyspigmentation (hypo- or hyperpigmentation)

Principles of AD care remain similar for all skin types.





## **Atopic Dermatitis - Therapy**



AD, atopic dermatitis; JAK, janus kinase; PDE, phosphodiesterase; SOC, skin of color; TCI, topical calcineurin inhibitor; TCS, topical corticosteroid

#### **Algorithm for Management** of AD in People with SoC

- Focus on Patient and Caregiver Education
- Minimize inflammation
- Protect the skin barrier
- Consider cultural practices
- Prevent long-term dyspigmentation





## What is shared decision making?

#### Expertise

Healthcare Provider

Patient

- Diagnosis
- Treatment options
- Potential benefits
- Potential harms
- Expectations of treatments

- Values
- Lifestyle preferences (may depend on current social situation)
- Previous related medical experiences

**Shared Decision** 

#### **Shared decision-making (SDM)**

is a practice in which a healthcare practitioner (HCP) works with a patient or caregiver to incorporate their **unique preferences** and **values** into decisions about medically appropriate treatment options.



Medicated cream
Daily pill
Injection every 2 weeks
Pediatric vs adult

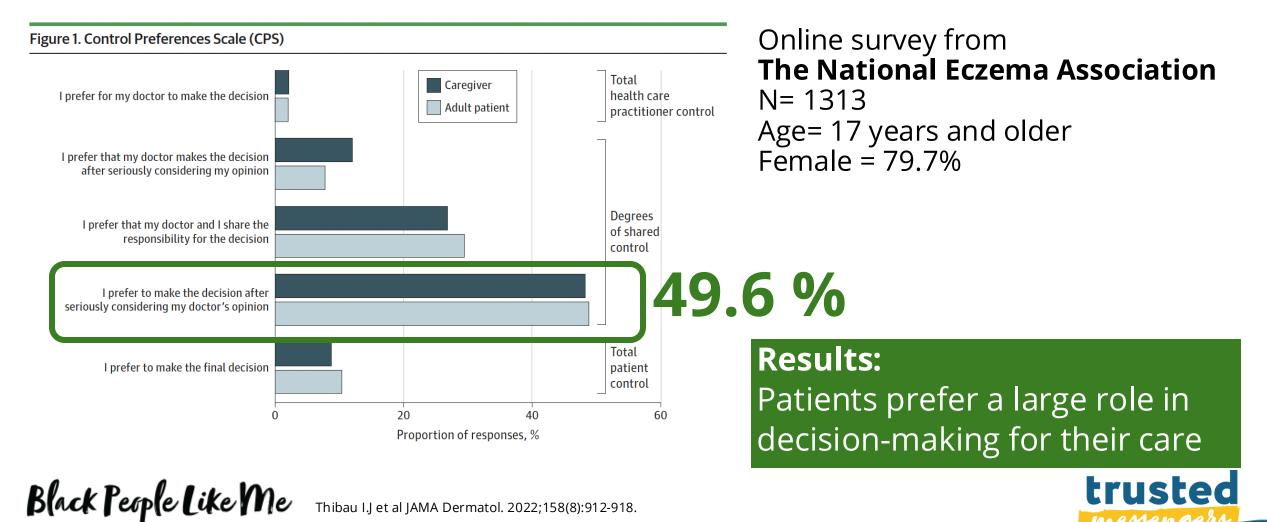
Institute of Medicine. Crossing the Quality Chasm: A New Health System for the 21st Century. Washington, DC: National Academy Press; 2001.





#### JAMA Dermatology | Original Investigation

#### Past, Present, and Future Shared Decision-making Behavior Among Patients With Eczema and Caregivers



## Values and Preferences of Patients and Caregivers Regarding Treatment of Atopic Dermatitis (Eczema)

**OBJECTIVE:** AAAAI and ACAAI Joint Task Force on Practice Parameter AD guidelines development, Patient and caregiver values and preferences in the management of AD were systematically synthesized

**FINDINGS:** 7780 studies, included 62, n=19 442, median age 15 years [3-44], 59% female



Strong Patient-Clinician Relationship Improved Treatment Adherence





## AD in Skin of Color - Approach to Treatment



Goal: long term control

Personalized care
Empathy
Patient-Centered
Communication

Shared decision making

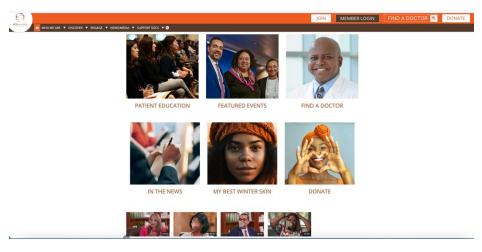
Referral to a specialist

Advancements in Medicine


You are not alone-Find your community



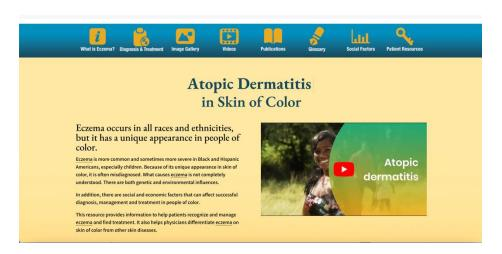




https://skinofcolorsociety.org/home-patientspublic



https://allergyasthmanetwork.org/what-is-eczema/



https://eczemainskinofcolor.org/



https://nationaleczema.org/eczema-skin-of-color/





## **Atopic Dermatitis in the Black Community**

- More severe, more persistent, more prevalent
- Variations in clinical features
- Chronic disease long-term partnership with your provider
- Early and sustained control are keys to the best outcomes
  - Guidelines (evidence-based)
  - Shared- decision making

Thank you!









# Questions & Answers Section





# Closing Remarks & Thank You!

